

What is Econometrics? Why Study

Steps in ar Empirical Analysis

The Structur of Economic Data

Causality and the Notion of Ceteris

#### The Nature of Econometrics and Economic Data

Caio Vigo

### The University of Kansas

Department of Economics

Summer 2019

These slides were based on Introductory Econometrics by Jeffrey M. Wooldridge (2015)



## Topics

What is Econometrics? Why Study

Steps in a Empirical Analysis

The Structuof Economic Data

Causality and the Notion of Ceteris Paribus

- 1 What is Econometrics?
  Why Study Econometrics?
- Steps in an Empirical Analysis
- The Structure of Economic Data
- Causality and the Notion of Ceteris Paribus



What is Econometrics?

Why Study Econometrics

Steps in a Empirical Analysis

The Structu of Economic Data

Causality and the Notion of Ceteris

- **Econometrics** is the set of tools by which economists, and others in the social sciences, analyze data. We can use econometrics to:
  - Estimate economic relationships;
  - Test economic theories;
  - Evaluate government and business policy.



What is Econometrics?

Why Study Econometrics

Steps in Empirica Analysis

The Structu of Economic Data

Causality and the Notion of Ceteris
Paribus

**Econometrics** focuses on problems inherent in analyzing data generated by individuals, firms, and other entitities acting strategically, and interacting with one another.

- For example:
  - Does higher school spending is related with higher SAT/ACT scores?
  - What are the effects to the US economy if we raise our tariffs?
  - What is the effect of a 20-week training program on worker's hourly wage?
  - What are the effects on crime rates if we legalize marijuana?



What is Econometrics?

Why Study Econometrics

Steps in a Empirical Analysis

The Structi of Economic Data

Causality and the Notion of Ceteris

- A simple correlation analysis might not be sufficient because causality can be difficult to infer.
- In economics, theory and empirical analysis are both important.
- An empirical analysis uses data to test a theory, estimate an economic relationship, or determine the effects of a policy or intervention. Econometrics allows us to analyze data using formal statistical methods.




#### What is Econometrics?


Why Study

Steps in a Empirical Analysis

The Structure of Economic Data

Causality and the Notion o Ceteris Paribus







## $Is\ Econometrics = Statistics?$

What is Econometrics?

Why Study Econometric

Steps in a Empirical Analysis

The Structuof Economic Data

Causality and the Notion of Ceteris • Econometrics is its own discipline (separate from statistics) mainly because there exists the following difference:

Experimental Data  $\neq$  Nonexperimental Data



## $Is \ Econometrics = Statistics?$

What is Econometrics?

Why Study Econometrics

Steps in a Empirical Analysis

The Structuof Economic Data

Causality and the Notion of Ceteris Paribus

#### • Experimental data:

- Data from controlled experiments;
- Common in the natural sciences (physics, chemistry, ...) and in the biomedical fields;
- However, harder to find or generate in the social sciences (although some exist).



### Is Econometrics = Statistics?

What is Econometrics?

Why Study Econometric

Steps in Empirica Analysis

The Structu of Economic Data

Causality an the Notion of Ceteris Paribus

#### • Nonexperimental data

- These are data sets collected in a passive manner, after we observe outcomes on individuals, firms, schools, and so on.
- We just "observe" the data without having any control over it, i.e., we simply
  act as "observers" of what has happened and then try to learn from what we
  observe.
- Other names for nonexperimental data: **observational** or **retrospective** data.



## Why Study Econometrics?

What is Econometri Why Study Econometrics?

Empirical Analysis

of Economic Data

Causality an the Notion of Ceteris

- Important to be able to apply economic theory to real world data.
- Theory may be ambiguous as to the effect of some policy change, and in any case theory rarely tells us how large the effect might be.
- Forecasting economic variables (inflation, interest rates, housing starts, and so on) is important, too.



# Topics

What is
Econometr
Why Study
Econometrics?

Steps in an Empirical Analysis

The Structuof Economic Data

Causality ar the Notion Ceteris Paribus

- What is Econometrics?

  Why Study Econometrics?
- 2 Steps in an Empirical Analysis
- 3 The Structure of Economic Data
- 4 Causality and the Notion of Ceteris Paribus



## Steps for a Successful Empirical Study

VVnat is Econometric Why Study Econometrics?

Steps in an Empirical Analysis

The Structu of Economic Data

Causality and the Notion o Ceteris Paribus

#### Steps for a Successful Empirical Study

**Step 1:** Carefully pose a question.

**Step 2:** Specify an economic or conceptual model.

**Step 3:** Turn the economic model into an econometric model.

**Step 4:** Collect data on the variables and use statistical methods to estimate the parameters, construct confidence intervals for the parameters, and test hypotheses.



### Step 2. Specify an economic model

What is
Econometrics
Why Study

Steps in an Empirical Analysis

The Structu of Economic Data

Causality and the Notion o Ceteris Paribus **Step 2.** Specify an **economic model**, or at least a conceptual model, to study the phenomenon of interest. Formal economic modeling (such as utility maximizaton) is often used, but one can get by with careful economic reasoning that is less formal.

#### **Example**

To study the effects of job training on worker productivity, where productivity is measured by observed hourly wage, we can start with an equation such as

$$wage = f(educ, exper, training)$$

where educ is a measure of schooling, exper is a measure of workforce experience, and training is a measure of time spent in job training (the variable of most interest).



## Step 3: Turn the economic model into an econometric model

What is Econometric Why Study Econometrics?

Steps in an Empirical Analysis

of Economic
Data

Causality and the Notion of Ceteris Paribus

#### Example

We can specify an econometric model for the wage/job training example as  $% \left( 1\right) =\left( 1\right) \left( 1\right) \left$ 

$$wage = \beta_0 + \beta_1 educ + \beta_2 exper + \beta_3 training + u$$

- The constants  $\beta_0$ ,  $\beta_1$ ,  $\beta_2$ , and  $\beta_3$  ("the betas") are the **parameters** of the model, and it is these (especially  $\beta_3$  in this example) that we hope to estimate.
- ullet Ideally we will be able to collect data on  $wage,\ educ,\ exper,\ and\ training$  from a large group of working people.



## Step 3: Turn the economic model into an econometric model

What is
Econometric

Why Study

Econometrics?

Steps in an Empirical Analysis

The Structur of Economic Data

Causality and the Notion o Ceteris Paribus • The last term in the equation

$$wage = \beta_0 + \beta_1 educ + \beta_2 exper + \beta_3 training + u$$

is u. It's called the **error term** or **disturbance**.

- It plays a very important role in econometrics.
- It represents all other factors that can affects someone's wage, including native intelligence, motivation, and so on.
- The error term can also capture measurement problems in one or more of the variables.



## **Step 3:** Turn the economic model into an **econometric** model

What is
Econometric
Why Study
Econometrics?

Steps in an Empirical Analysis

The Structuof Economic Data

Causality and the Notion o Ceteris Paribus

- We will want to use statistical methods, and data, to estimate and test hypotheses about the **parameters**.
- ullet For example, the hypothesis that job training has no effect on wage is  $eta_3=0.$
- ullet The hypothesis that one year of experience is worth one year of education is  $eta_1=eta_2.$



## Steps for a Successful Empirical Study

What is
Econometric

Why Study

Econometrics?

Steps in an Empirical Analysis

The Structure of Economic Data

Causality an the Notion of Ceteris Paribus **Step 1:** Carefully pose a question.

**Step 2:** Specify an economic or conceptual model.

**Step 3:** Turn the economic model into an econometric model.

**Step 4:** Collect data on the variables and use statistical methods to estimate the parameters, construct confidence intervals for the parameters, and test hypotheses.



# Topics

Economet Why Study Econometrics

Steps in a Empirical Analysis

The Structure of Economic Data

Causality ar the Notion Ceteris

- What is Econometrics?

  Why Study Econometrics?
- Steps in an Empirical Analysis
- 3 The Structure of Economic Data
- Causality and the Notion of Ceteris Paribus



#### The Structure of Economic Data

Econometrics?

Empirical Analysis

The Structure of Economic Data

Causality and the Notion of Ceteris Paribus • Economic data sets come in a variety of types.

#### Types of Economic Data

- Cross-Sectional Data
- Time Series Data
- Pooled Cross Sections
- Panel or Longitudinal Data



### Cross-Sectional Data

What is
Econometri
Why Study
Econometrics?

Empirical Analysis

The Structure of Economic Data

Causality and the Notion of Ceteris Paribus

- Data are collected on individuals, families, firms, schools, or some other units at a given point in time.
- Time is not important. It does not play a crucial role.
- We will assume that a cross-sectional data set represents a random sample.

What is random sample again? Example



### Cross-Sectional Data

Economet Why Study Econometrics

Empirical Analysis

The Structure of Economic Data

Causality and the Notion of Ceteris Paribus

#### The Importance of Random Sampling

- Random sampling (with replacement) generates observations that are i.i.d.
- Intuitively, a random sample is **representative of the population of interest**, and gives us the best chance of learning about the population.



### Cross-Sectional Data

What is
Econometri

Why Study

Econometrics?

Steps in a Empirical Analysis

The Structure of Economic Data

Causality and the Notion of Ceteris Paribus

- Ordering of the individuals is arbitrary and unimportant.
- Does not matter whom we label observation 2, or observation 5, or observation 136 and so on.
- What happens if I shuffle the dataset?

Nothing would be lost be if we randomly rearrange the order of the individuals.



### Time Series Data

Econometri
Why Study
Econometrics?

Steps in a Empirical Analysis

The Structure of Economic Data

Causality and the Notion of Ceteris Paribus

- Consists of observations on variables observed over a stretch of time. Examples include interest rates, unemployment rates, and crime rates.
- A key feature of time series data is that the **order is important**. We need to know, for example, that the outcome on unemployment in 2008 precedes that for 2009.

Time Series = correlated observations



### Time Series Data

What is
Economet
Why Study
Econometrics?

Steps in Empirical

The Structure of Economic Data

Causality and the Notion of Ceteris
Paribus

• Another important difference with cross-sectional data is that we cannot assume outcomes are independent across observation (that is, across time).

For example, knowing what gross domestic product is in 2009 tells us a lot about its likely range in 2010.

• When we apply econometric methods to time series data, we will have to recognize that the observations are correlated across time.



#### Time Series Data

What is Econometrics <sup>Why Study</sup>

Steps in a Empirical Analysis

The Structure of Economic Data

Causality and the Notion of Ceteris Paribus

- Many time series exhibit clear **trends**. While real GDP sometimes rises and sometimes falls, on average it has grown over time.
- The notion of trend is not relevant for cross-sectional data.
- The **frequency** with which time series data are recorded can also be important.
  - Are the data observed once a month?
  - Once a quarter?
  - Annually?
  - Daily, such as closing prices for the stock market.?



# Independently Pooled Cross Sections

The Structure

of Economic Data

**Example** 

We may randomly sample from the working U.S. population in 1990, 2000, and 2010. Our goal may be to see how the importance of attending college on salaries has

changed over time.

• If we obtain a random sample in each year it would be very small compared to

the entire population.

• A data set consisting of independently pooled cross sections means that we have collect cross-sectional data at different points in time and pool them together.

• It would be very rare that the same person would appear twice; if someone appears twice nothing is harmed by ignoring that fact.



## Independently Pooled Cross Sections

Econometri
Why Study
Econometrics?

Empirical Analysis

The Structure of Economic Data

Causality ar the Notion Ceteris Paribus

- Pooled cross sections are very useful for policy analysis to study an intervention.
- The idea is to collect data from the years before and after a key policy change.

#### **Example**

How does a new incinerator affect the sales price of homes?

 Because the observations are independent (both within and across time periods), pooled cross sections can be analyzed much like a single cross section.



### Independently Pooled Cross Sections

Econometrics?

Why Study Econometr

Steps in a Empirical Analysis

The Structure of Economic Data

Causality and the Notion of Ceteris Paribus

TABLE 1.4	<b>Pooled Cross</b>	Sections: Two	<b>Years of Hous</b>	ing Prices		
obsno	year	hprice	proptax	sqrft	bdrms	bthrms
1	1993	85,500	42	1600	3	2.0
2	1993	67,300	36	1440	3	2.5
3	1993	134,000	38	2000	4	2.5
250	1993	243,600	41	2600	4	3.0
251	1995	65,000	16	1250	2	1.0
252	1995	182,400	20	2200	4	2.0
253	1995	97,500	15	1540	3	2.0
520	1995	57,200	16	1100	2	1.5

Source: Wooldridge, Jeffrey M. (2015). Introductory Econometrics: A Modern Approach.



### Panel Data

What is
Econometri
Why Study
Econometrics?

Empirical Analysis

The Structure of Economic Data

Causality ar the Notion Ceteris

- Panel data set has a structure similar to a pooled cross section.
- Main difference: the same units (people, houses, schools, and so on) are followed over time.

- Following the same units over time has advantages when trying to infer causality.
  - Panel data analysis is a more advanced topic.



#### Panel Data

Econometrics
Why Study

Steps in a Empirical Analysis

The Structure of Economic Data

Causality and the Notion of Ceteris Paribus

TABLE 1.5 A Two-Year Panel Data Set on City Crime Statistics									
obsno	city	year	murders	population	unem	police			
1	1	1986	5	350,000	8.7	440			
2	1	1990	8	359,200	7.2	471			
3	2	1986	2	64,300	5.4	75			
4	2	1990	1	65,100	5.5	75			
297	149	1986	10	260,700	9.6	286			
298	149	1990	6	245,000	9.8	334			
299	150	1986	25	543,000	4.3	520			
300	150	1990	32	546,200	5.2	493			

Source: Wooldridge, Jeffrey M. (2015). Introductory Econometrics: A Modern Approach.



# Topics

Economet
Why Study
Econometrics:

teps in mpirica nalysis

The Structi of Economi Data

Causality and the Notion of Ceteris Paribus

- What is Econometrics?

  Why Study Econometrics?
- Steps in an Empirical Analysis
- 3 The Structure of Economic Data
- 4 Causality and the Notion of Ceteris Paribus



What is Econometric Why Study Econometrics?

Empirical Analysis

of Economi Data

Causality and the Notion of Ceteris Paribus

- The concept of **causality** is key in econometrics.
- Does bigger high schools *causes* students to have a higher GPA? Does bigger cities *causes* a higher number of crimes?

#### 

Finding correlations in data might be suggestive but is RARELY conclusive.



What is
Econometri

Why Study

Econometrics?

Empirical Analysis

of Economic

Causality and the Notion of Ceteris Paribus

- Crucial to establishing causality is the notion of **ceteris paribus**: "all (relevant) factors equal."
- If we succeed, via statistical methods, in "holding fixed" all other relevant factors, then **SOMETIMES** we establish that changes in one variable (say, education) in fact "cause" changes in another variable (wage).

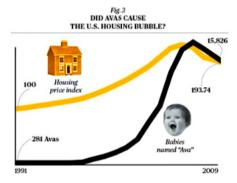


What is Econometrics <sup>Why Study</sup>

Steps in a Empirical Analysis

The Structur of Economic Data

Causality and the Notion of Ceteris Paribus





Econometi
Why Study
Econometrics?

Steps in a Empirical Analysis

of Economi Data

Causality and the Notion of Ceteris Paribus

#### **Example:** What is the value of another year of education on one's earnings?

- We can imagine the type of experiment we would have to run to obtain experimental data.
- At birth, each child is randomly given a highest grade that he/she must complete no more, no less.
- Then, we eventually record, hourly or monthly or annual earnings.



VVhat is Econometr Why Study Econometrics?

Steps in a Empirical Analysis

The Structi of Economic Data

Causality and the Notion of Ceteris Paribus

- The experiment is not feasible, and would be morally repugnant, anyway.
- For problems such as measuring the value of education, we must usually rely on observational data. We can, for very large random samples of people, collect information on education and earnings.



What is Econometrics Why Study

Steps in a Empirical Analysis

of Economi Data

Causality and the Notion of Ceteris Paribus

- The problem for inferring causality from, say, a simple correlation analysis is that individuals and their parents largely determine the amount of schooling.
- Probably on average people who are smarter or more capable choose to become better educated. But more capable people would earn more, on average, than less capable individuals.
- Seeing a positive correlation between earnings and schooling need not imply that it is due to schooling.
- Other **confounding factors** (such as intelligence and past experience) could explain most of the difference in earnings.



Causality and

the Notion of Ceteris

Paribus

self-selection.

#### **Example**

• Suppose we want to study the effects of attending college lectures on performance in a course.

• The problem of individuals influencing their education levels is an example of

• If the better students, on average, also attend lectures more frequently, a simple correlation analysis can be misleading.

The individuals (i.e., students) self-select into the variable (i.e., how much they attend lecture).

• Self-selection is often a serious concern in the social sciences.